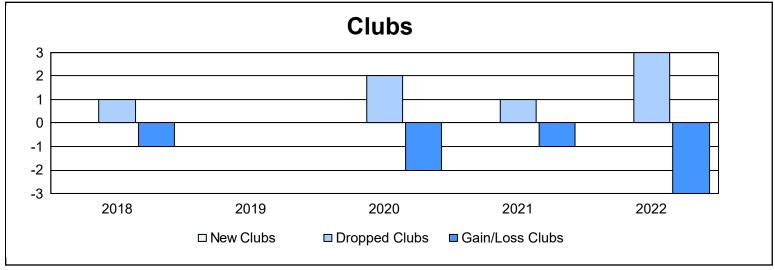
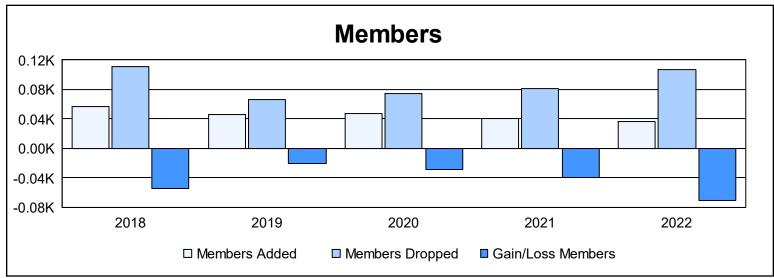
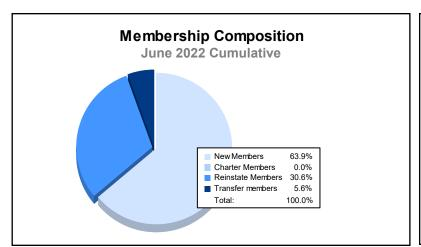
District 1 CS

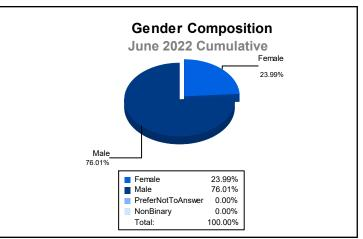
As of June 2022 Cumulative

Year	New Clubs	Dropped Clubs	Gain/ Loss Clubs	New Members	Charter Members	Reinstate Members	Transfer Members	Total Member Added	Total Members Dropped	Gain/ Loss Members
2017-2018	0	1	-1	53	0	4	0	57	111	-54
2018-2019	0	0	0	42	0	4	0	46	66	-20
2019-2020	0	2	-2	43	0	4	0	47	75	-28
2020-2021	0	1	-1	10	0	31	0	41	81	-40
2021-2022	0	3	-3	23	0	11	2	36	107	-71
Average	0	1	-1	34	0	11	0	45	88	-43









MBR0065 Page 2 of 2 8/10/2022 3:04:47PM